



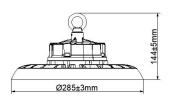


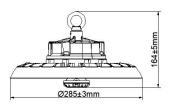
**PLT-13078** - 150W, 22,544 Lumens, 400W MH Equal, 5000K, White Finish, Sensor Ready



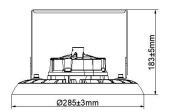
# **DIMENSIONS**

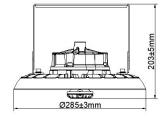
#### Pendent





# Surface-mounted w/ PLTS-12377





# ADVANTAGE

- ➤ UL cUL
- Lumileds or Samsung Chip.
- ➤ Input voltage 120-277VAC.
- Output constant current can be adjusted through output cable with 0-10V.
- No UV or IR in the beam.
- > Easy to install and operate.
- Energy saving, long lifespan.
- Light is soft and uniform,.
- Instant start, NO flickering, NO humming.
- Green and eco-friendly without mercury.

## APPLICATION

- Warehouse, factory and workshops;
- Highway toll station;
- Exhibition hall;
- Gymnasium and supermarkets, etc.



## **SPECIFICATIONS**

OPTICAL	Input Power (Tolerance : ±10%)	150W				
	Color Temperature	3500K*	4000K	4500K*	5000K*	5700K*
	Lumen (Tolerance : ±10%)	21493.2	22,544	21798.6	21951.3	22104.0
	Efficacy (Tolerance : ±3%)	144.34	150	145.85	146.87	147.35
	CRI	>80				
	Color Consistency	<6 Steps (or <6 SDCM)				
	UGR	<28 (X=4H, Y=8H; S/H=1; Reflectances: 70%/50%/20%)				
	Diffuser Type	PC Lens				
	Beam Angle (50%) (Tolerance : ±15%)	90 Degree				
ELECTRICAL	Input Voltage and Frequency	120-277VAC, 50/60Hz				
	PF (Tolerance : -3%)	≥0.9				
	THD (Tolerance : +5%)	≤20%				
	Flicker Percent	<5%				
	Driver Brand	Lifud Driver				
	Driver Model	LF-FHB150YAIV				
	Driver Surge protection	L/N-PE: 6kV, L-N: 6kV				
	Dimming	0-10V dimming standard				
	Sensor type	Daylight Sensor <sup>1</sup> , Occupancy Sensor <sup>2</sup> , Multifunction Sensor <sup>3</sup> , Integral Sensor Receptacle				
	Optional Accessory	Motion Microwave Sensor <sup>4</sup> , Motion PIR Sensor <sup>5</sup> Surge-protective Device <sup>6</sup>				
	LED Brand	Lumileds				
	LED Type	SMD2835				
MATERIALS	LED QTY	240 PCS				
MATERIALS	Housing	Die-cast aluminum				
	Housing Color	Black (White or Customized*)				
	Waterproof Rating	WET (IP65)				
OTHERS	Operating Temperature	Without Motion Sensor: -40℃ TO 50℃				
		With Motion Sensor: -30℃ TO 50℃				
	Storage Temperature	-40℃ TO 80℃				
	Operating Humidity	20% - 90% RH				
	Storage Humidity	10% - 95% RH				
	Warranty	5 years				

\*Alternate color temperatures and/or finishes available via Special Order. Please call 1-800-624-4488.

5000K Version w/ black finish - PLT-13074

# PACKAGE

Lamp Type	Carton Size	Qty / Carton	Net Weight / Carton	Gross Weight / Carton
Pendent	300*300*130mm	1 PC	1.8KG	2.5KG
Surface-mounted	300*300*130mm	1 PC	2.4 KG	3.1KG

Tolerance of Carton Size: ±15 MM, Tolerance of Weight: ±10%.





## **Optional Accessories:**

<sup>1</sup>Daylight Sensor - NPS-00014\*

<sup>2</sup>Occupancy Sensor - PLT-12844

<sup>3</sup>Multifunction Sensor - NPS-00016\*

<sup>4</sup>Motion Microwave Sensor - NPS-00041\*

<sup>5</sup>Motion PIR Sensor - NPS-00042\*

<sup>6</sup>Surge-protective Device - NPS-00029\*

Sensor Remote - PLTS-12281 (use w/ PLT-12844)

\*Special order items. Please call 1-800-624-4488 for more information



## IGHT DISTRIBUTION TESTING PARAMETERS

## Photometric Results

CIE Class: Direct Total Rated Lamp Lumens: 21493.2 lm

Measurement Flux: 21493.2 lm Efficiency: 100% Downward Ratio: 99% Upward Ratio: 1%

Horizontal Diffuse Angle(10%,50%): H123.9,H83.6 Vertical Diffuse Angle(10%,50%): V123.9,V83.2

Luminaire Efficacy Rating (LER): 144.39 C0r0 Intensity: 11327.96 cd

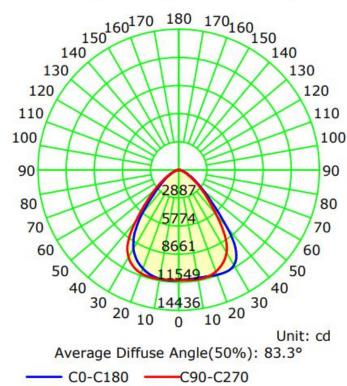
Max. Intensity: 11549.21 cd Pos of Max. Intensity: H0 V25 S/MH(C0/C180): 1.31

S/MH(C90/C270): 1.28

#### The Average Illuminance Effective Figure

#### Flux Out: 15452.43lm 1.0m 6180.32/ 11327.96lx 1.78m / 2.50sq.m 2.0m 1545.08/ 2831.99lx 3.57m / 10.00sq.m 3.0m 686.70/ 1258.66lx 5.35m / 22.50sq.m 386.27/ 708.00lx 7.14m / 40.00sq.m 5.0m 247.21/ 453.12lx 8.92m / 62.51sq.m 171.68/ 314.67lx 10.71m / 90.01sq.m 7.0m 126.13/ 231.18lx 12.49m / 122.51sq.m 96.57/ 177.00lx 14.27m / 160.02sq.m 9.0m 76.30/ 139.85lx 16.06m / 202.52sq.m 10.0m 61.80/ 113.28lx 17.84m / 250.03sq.m Avg./Nadir. E Height Beam Angle:83.5° Diameter / Area

## Luminous Intensity Distribution Curve



#### NOTICE FOR USER

- Please turn off power before installation or maintenance.
- Verify that supply voltage is correct by comparing it with the luminaire label information. Please make sure the wiring is insulated.
- Installation, service, and maintenance of luminaries should be performed by a qualified licensed electrician.

### **TROUBLESHOOTING**

Problem	Solution				
Flickering Light	Turn off the power, then turn on again after 3 minutes. If the light continues to flicker, call a licensed electrician.				
Fixture not turning on	Check the electrical connection.				