PremiumSpec UP/DOWN ARCHITECTURAL LED LINEAR FIXTURE

Minimalist Design, combines brilliant aesthetics with space-filling light.



Maximized Performance

Both ambient and directional, it guides light up for general illumination as well as aiming it precisely down for specific functionally. It is perfect for applications that include conference rooms, open offices, retail settings, anywhere you want to make a statement. Distinctive Flexible Practical Simple



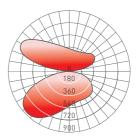
Minimalist Design, combines brilliant aesthetics with space-filling light.

It creates an exceptionally thin profile that appears to float across your ceiling landscape. When turned on, it produces a perfectly even glow, and while off, it is nearly transparent with LEDs hidden inside the frame.

er PremiumSpec

Transparent Optics

Timeless transparent edge-lit linear has been designed to efficiently deliver and control light for direct-indirect and direct pendant lighting applications where visual comfort and low energy consumption are the primary requirements.



AVERAGE BEAM ANGLE(50%): 319.7°



Up/Down Linear

It is a modern expression of lighting technology contained within a sleek and elegant for ideally suited for general illumination.

Project in Automotive Dealer Office in California, USA

PremiumSpec **Built-in Driver** All drivers are built-in, and can be replaced easily, which is more convenient to fix and maintain.

CCT Adjustable-Puts flexibility at your fingertips

It is truly a modern luminaire that provides flexibility in how a space is illuminated, featuring independently-adjustable CCT by using dip switch, creating your optimal lighting experience.


- Adjustable CCT from 3000K,3500K and 4000K
- Designed for all projects
- Lower your stock risk

Continuous Runs Create Linear Lighting Atmosphere

One power can feed multiple lamps to minimize installation time and save labor cost. Runs of luminaires that are up to 40ft in 120VAC.

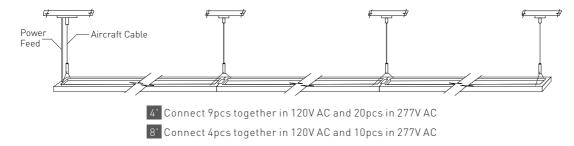
PLT-90279 - 40W, 3000/3500/4000K, 4'

PLT-90280 - 80W, 3000/3500/4000K, 8'



Innovative Joining Design

It's highly engineered luminaire joining design allows for simple and intuitive assembly in the field without tools. Its junction plate ensures that luminaire rows snap into a laser straight line.





PremiumSpec

Application Flexibility T-grid Or Dry Ceiling Compatible

Canopy Style



1.6" Round

[Non Power Feed]



4.5" Round (Power Feed)



4.5" Round With Emergency Driver* (Non Power Feed)









1.6" Square* [Non Power Feed]

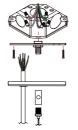
4.5" Square* (Power Feed)

4.5" Square With Emergency Driver* (Non Power Feed)



Dry Ceiling / Off Grid "Various Hard Ceilings" (Mount to J-box)







Drop Ceiling / On Grid*

Suspending the luminaire in the T-grid. Compatible for various T-grid, including 9/16" Flat, 9/16" Slot, 15/16" Flat.

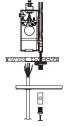












*Available via Special Order. Please call 1-800-624-4488.



American's architectural and commercial LED Lighting Enthusiast

Founded in 2008, OKT is known for quality commercial and architectural lighting in North America. We deliver better light you can see, experience and benefit from. At OKT Lighting, our teams are made up of dreamers and doers who are committed to making better lighting. We're not only focused on making solutions that last, but on redefining what's possible, from the lighting we engineer to the value we add.

WE ARE YOUR **RELIABLE PARTNER**

We are your logistics hub. Our network covers entire North America.

- Shipping within 48 hours
- Local Assembly*

• Without Stock Risk

• Prompt RMA Local OEM Dropship

- No Tariff Worries
- Live Inventory Access
- 24/7 Online Service

We are your marketing dept., visual marketing support is available.

Data Sheet

HD Photos

Sales Sheet

Video

Installation Sheet

• Sample Bags

- IES
- Revit Files

- Professional Product Training
- 2076 Jincheng Rd, Bao'an, Shenzhen, China | sales@okt-led.com | www.oktlighting.com