

#### DESCRIPTION

Providing a one-for-one replacement of 250 Watt metal halide fixtures and 4 or 6 lamp fluorescent fixtures, this 130W LED high bay fixture comes with an optional motion sensor that turns the fixture on, off, or adjusts the light level depending on current light levels or room occupancy.

## **FEATURES**

- Up to 135 LPW ultra-high efficiency delivers superior performance over legacy HID high bays
- Motion sensor designed for easy field installation into pre-installed sensor base; see installation instructions for more information
- Optional remote control available to adjust motion sensor settings including light levels and daylight harvesting; remote must be less than 10 meters (or 33 feet) from the sensor/ fixture that is being adjusted or controlled.
   See PLTS-40062 for more information.
- Instant-on with no warmup

#### LISTINGS

- UL rated for damp locations
- DesignLights Consortium® 5.1 Premium meets the requirements for the highest DLC qualification for efficacy and lumen maintenance; DLC PN - PLTM12A411

## **PERFORMANCE**

CRI: ≥80CCT: 4000K

LED L70 Life Hours: 100,000Seoul Semiconductor LEDs

### THERMAL

-4°F to 122°F (-20°C to 50°C) operating temperature

#### **ELECTRICAL**

THD: < 20%</li>Power Factor: 0.9

Input Voltage: 120-277V

#### INSTALLATION

 Designed for suspended mounting with included V-hooks and 3.4 ft. chains; see installation instructions for more information.

### CONSTRUCTION

- Galvanized steel housing with white finish
- Frosted polycarbonate lens protects LEDs while evenly distributing light

project name	type
catalog number	
comments	voltage
approved by	date







#### WARRANTY

 5 year limited warranty; see pltsolutions.com for warranty details

#### **APPLICATIONS**

- Warehouses
- Manufacturing Plants
- Distribution Centers
- Grocery Stores
- Gymnasiums
- Indoor Recreational Facilities
- Cold Storage
- Big Box Retail
- Service Repair Centers

### PERFORMANCE SUMMARY

It	em#	Model	Watts	Lumens	LPW	ССТ	CRI	Dimming	Voltage	Replaces	DLC #	DLC Rating
PL'	TS-40055	Linear	130	17,550	135	4000K	≥80	0-10V	120-277V	MH250	PLTM12A411	5.1 Premium

# MOTION SENSOR SPECIFICATIONS

Input Voltage	12V DC				
Power Consumption	0.1 Watt				
Dimming	0-10V				
Mounting Height	40' Max.				
Detection Range	100' Max.				
Operating Temperature	-30°F to 131°F (-30°C to 55°C)				
IP Rating	IP65				
Factory Setting	Dims the light level to 50% if no motion is detected in 10 minutes.  If no motion is detected in the next 5 minutes, the light will turn off.				
Certification	UL				

For additional sensor, dimming, and time delay settings, see optional remote control PLTS-40062 For fixture without motion sensor, see PLT-90154

## **FIXTURE DIMENSIONS**



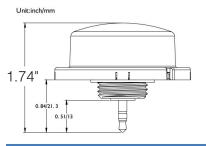


## **DIMENSIONS**

Length: 24" Height: 2.2" Width: 15"

Weight: 10.4 lbs.

# MOTION SENSOR DIMENSIONS



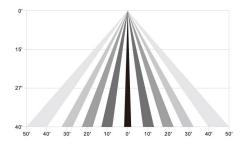


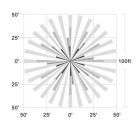
## <u>DIMENSIONS</u>

Height: 1.74"

Diameter: 2.17"

# **MOTION SENSOR COVERAGE**





## PHOTOMETRICS

