

FEATURES

- Well suited light distribution for parking lot and roadway lighting.
- Advanced heat sink design makes fixture light in weight and better at heat dissipation
- Installation angle -90 ~ +90° adjustable.
- Beautiful appearance, using CREE LED chips and high quality driver.
- IP65 Rated.
- UL Listed





50% ENERGY EFFICIENCY & LONG LIFE 60% MORE ENERGY EFFICIENT THAN STANDARD HID LAMPS TYPICAL PAYBACK OF 1 - 3 YEARS

SKU # Kelvin Lumens CRI Wattage Voltage DLC? Mounting Life Hours Warranty

PLT-10451 5000 10500 N/A 100 120-277 No SLIP FITTER 150,000 5 years

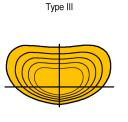
ADDITIONAL PHOTOS















FEATURES

- Longer life span than Metal Halide
- Minimizes Maintenance Checks
- Type III light distribution

TYPICAL APPLICATIONS

- Security Lighting
- Pedestrian Lighting

WARRANTY

WARRANTY

5 Years



SPECIFICATIONS

PERFORMANCE

Cree LED Chip
10500 Lumen Output (IES)
100W Power Consumption
105 lm/W Efficacy (IES)
5000K Color Temperature
N/A CRI
L70> 150,000 hours Lumen Maintenance
100-277 VAC Input Voltage
0.95 minimum Power Factor

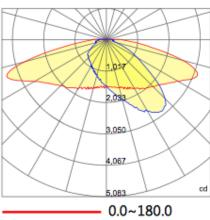
ENVIROMENTAL

IP65 IP Rating -30 to 50°C Operating Temperature -40 to 80°C Storing Temperature 15% to 95% RH Humidity

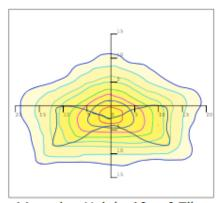
PHYSICAL

Dimensions (385 x 400 x 260mm) Weight 10.4kg Slip Fitter Mounting Options Fixture Material Aluminum Alloy

PHOTOMETRICS NON-SHADED







Mounting Height 10m, 0 Tilt, 50 mLux-5 mLux

