



83233 LED CANOPY

PARKING GARAGE LUMINAIRES

FEATURES

- Ultra-thin design
- Replaces 400W MH

HOUSING

- Sealed die-casting profile for indoor applications
- Polycarbonate optical lens with heat resisting

MOUNTING

- Three 1/2" threaded conduit and one 3/4" conduit entry points

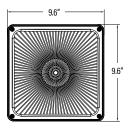
APPLICATION

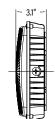
Parking structures and storage areas

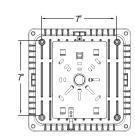
PRODUCT DETAILS

ELECTRICAL	
Wattage	65W
Voltage	100-277V
Current	0.541A
Power Factor	0.9
Total Harmonic Distortion (THD)	13.8
LIGHTING PERFORMANCE	
Lumens	6600
Lumens Per Watt (Lm/W)	101
Color Temperature (CCT)	5000K
Color Rendering (CRI)	70
Beam Angle	160°
Light Distribution	Type VS
Dimmable Lighting Control	Dimmable 0-10V, Range 10% - 100%
ENVIRONMENT	
Operating Temperature	-25°C ~ 40°C
Suitable Location	WET
Ingress Protection Rating	IP65
LIFESPAN	
Average Life (Hours)	50,000
Warranty (Years)	5
CERTIFICATIONS	

COMPONENTS	
LED Light Source	Cree CXA2
Driver	52112 (75W Max.)
CONSTRUCTION	
Housing	Aluminum / PC
Base / Power Supply	Hard Wired
Finish	Black
PACKAGING	
Master Carton	6pc / 10811768025948
Individual Box	811768025941
Country of Origin	China
HS Tariff	9405.40.6000
DIMENSIONS	
Dimensions (Inches)	9.6"(L) x 9.6"(W) x 2.9"(D)









ORDERING

ITEM#	DESCRIPTION	CASE		
83230	LED CANOPY 45W/50K/100-277V/BLACK / DIMMABLE	6		
ACCESSO	ACCESSORIES			
832338	REPLACEMENT LENS FOR CANOPIES	1		

Published lumens on LED products are approximate and may vary slightly.