

# **LINDRIVE**

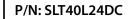








# **CONSTANT VOLTAGE CLASS 2 PHASE CUT DIMMABLE LED DRIVER**





The LinDrive Series of Constant Voltage Class 2 LED Drivers offer smooth flicker free dimming with a wide variety of compatible dimmers.

The drivers low profile plastic enclosure enables easy and safe installation making it the perfect choice for under cabinet lights, tape lights and various LED fixture installations.

Our electrical specification includes auto reset, over current and short circuit protection.

As always, 5-year warranty is a standard on all of Magnitude's products.

## **QUICK SPECS**

Input Voltage	Max Output Power	Output Voltage	Output Current	Efficiency @ Max Load	Env. Protection Rating	Weight
100-130VAC	40W	24VDC	1700mA	> 82%	IP21	312gr / 11oz

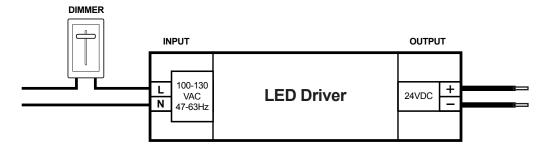
### **ENCLOSURE DETAILS** In. (mm)

Length	7 (177.8)	
Mounting Length	6.7 (169.7)	
Width	2.4 (60.8)	
Height	1 (24.5)	

### **FEATURES**

- Phase Cut Dimmable
- Super compact plastic case, less than 1" high.
- Class 2
- ETL Listed
- Auto-Reset Protection for short circuits & over-voltage.

#### **WIRING DIAGRAM**



# UNDRIVE CONSTANT VOLTAGE CLASS 2 PHASE CUT DIMMABLE LED DRIVER

# **SPECIFICATIONS**

Input				
Input Voltage Range	100 - 130VAC			
Input Frequency	47 - 63Hz			
Input current	0.9A Max			
Inrush Current	13A Max			
Efficiency	> 82% @Max Load			
Power Factor	> 0.65			
Output				
Output Voltage	24VDC			
Output Current	1700mA Max			
Line Regulation	± 3%			
Load Regulation	± 3%			
Turn On Delay Time	< 0.4 Sec @Max Load			
Environmental				
Env. Protection Rating	Dry and Damp Locations			
Operating Ambient temperature	-25°c - +45°c			
Max Case Temp. (Tcase)	75°c for a 5 year warranty			
Storage temperature	-40°c - +85°c			
Expected life time	50K Hours > 75°c Tc Max			
Audible Noise	< 24db Class A			
Dimming				
Dimming Control	Phase cut			
Dimming Range	1 - 100%			
Protections				
Over Current Protection	Yes, CC mode			
Short Circuit Protection	Yes, Hiccup mode			
Over Voltage Protection	Yes			
Over Temperature Protection	Yes, Hiccup mode			
Over Load Protection	Yes, CC mode			



**Certificates / Approval signs** 

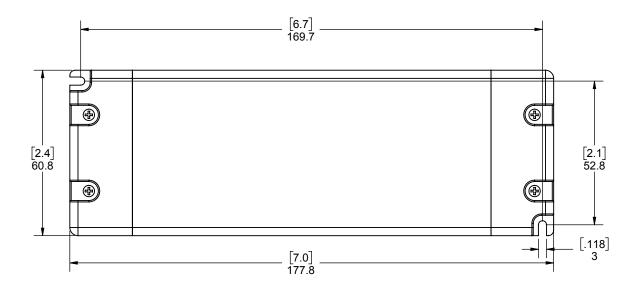
Mechanical & Housing Specification		
Length	178mm / 7"	
Width	61mm / 2.40"	
Height	24mm / 0.94"	
Housing Material	ABS	
Housing Color	Blue	
Connectors type	Terminals 14-26 AWG	
Weight	312g / 11oz	
Approval Markings		

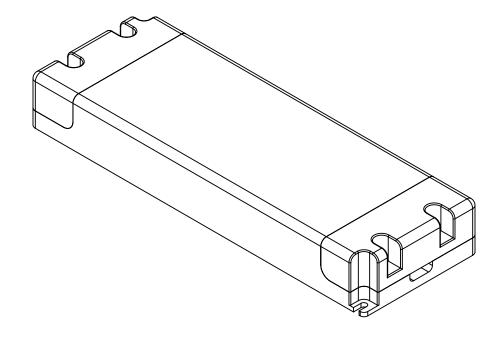
ETL Listed under UL 8750 and 1310



# **MECHANICAL DIAGRAM**







page 4

