

LINDRIVE









CONSTANT VOLTAGE CLASS 2 PHASE CUT DIMMABLE LED DRIVER





The LinDrive Series of Constant Voltage Class 2 LED Drivers offer smooth flicker free dimming with a wide variety of compatible dimmers.

The drivers low profile plastic enclosure enables easy and safe installation making it the perfect choice for under cabinet lights, tape lights and various LED fixture installations.

Our electrical specification includes auto reset, over current and short circuit protection.

As always, 5-year warranty is a standard on all of Magnitude's products.

QUICK SPECS

Input Voltage	Max Output Power	Output Voltage	Output Current	Efficiency @ Max Load	Env. Protection Rating	Weight
100-130VAC	20W	12VDC	1700mA	> 82%	IP21	198gr / 0.43lbs

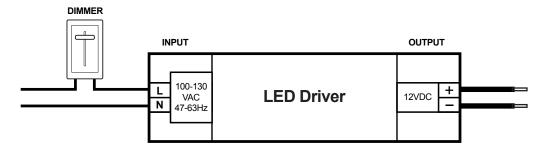
ENCLOSURE DETAILS In. (mm)

Length	6.1 (154.7)	
Mounting Length	5.8 (146.6)	
Width	2.1 (53.7)	
Height	0.8 (20)	

FEATURES

- Phase Cut Dimmable
- Super compact plastic case, less than 1" high.
- Class 2
- ETL Listed
- Auto-Reset Protection for short circuits & over-voltage.

WIRING DIAGRAM



UNDRIVE CONSTANT VOLTAGE CLASS 2 PHASE CUT DIMMABLE LED DRIVER

SPECIFICATIONS

Input		
Input Voltage Range	100 - 130VAC	
Input Frequency	47 - 63Hz	
Input current	0.9A Max	
Inrush Current	9A Max	
Efficiency	> 82% @Max Load	
Power Factor	> 0.65	
Output		
Output Voltage	12VDC	
Output Current	1700mA Max	
Line Regulation	± 3%	
Load Regulation	± 3%	
Turn On Delay Time	< 0.4 Sec @Max Load	
Environmental		
Env. Protection Rating	Dry and Damp Locations	
Operating Ambient temperature	-25°c - +45°c	
Max Case Temp. (Tcase)	75°c for a 5 year warranty	
Storage temperature	-40°c - +80°c	
Expected life time	50K Hours > 75°c Tc Max	
Audible Noise	< 24db Class A	
Dimming		
Dimming Control	Phase cut	
Dimming Range	1 - 100%	
Protections		
Over Current Protection	Yes, CC mode	
Short Circuit Protection	Yes, Hiccup mode	
Over Voltage Protection	Yes	
Over Temperature Protection	Yes, Hiccup mode	
Over Load Protection	Yes, CC mode	



Mechanical & Housing Specification				
Length	155mm / 6.10"			
Width	54mm / 2.12"			
Height	20mm / 0.78"			
Housing Material	ABS			
Housing Color	Blue			
Connectors type	Terminals 14-26 AWG			
Weight	198g / 6.98oz			
Annuaral Maulcines				

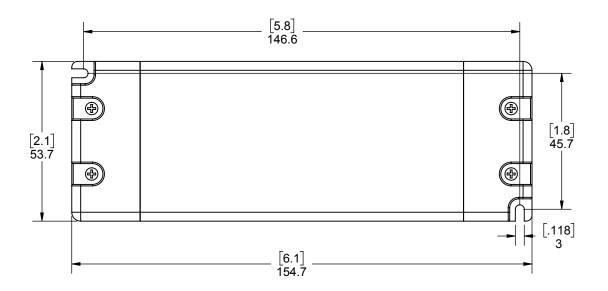
Approval	Markings
----------	----------

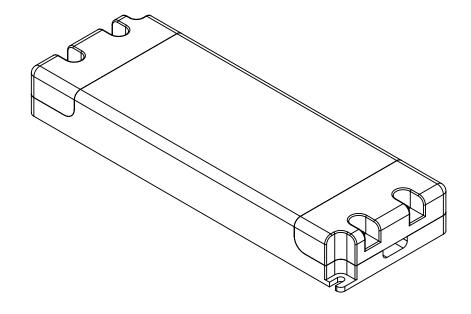
Certificates / Approval signs ETL Listed under UL 8750 and 1310



MECHANICAL DIAGRAM







page 4

