

## LED Wall Pack



## Value and versatility defined

Our new "traditional-style" LED luminaires offer the shapes you've grown accustomed to coupled with the high-powered, energy-efficient LEDs you want.

This fixture was designed to fit seamlessly — eliminating unwanted markings from the removal of older fixtures. **Replace one or replace them all, either case, with energy-savings of up to 80%, Lithonia has you covered!** 



TWS LED 1 replaces up to 70W HPS



**Scuity**Brands.

## Value and versatility defined

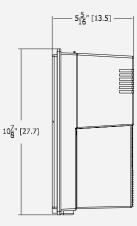


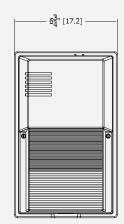
Mounts to a recessed junction box — lower mounting height, 7-10 feet

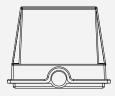
- Impact resistant polycarbonate lens provides an even light distribution and protects electronics
- 100,000 hour LED life<sup>1</sup>
- Includes standard photo cell for dusk to dawn operation
- Cast aluminum back plate dissipates heat from LEDs to promote long life
- Highly efficient LEDs provide 54 lumens per watt

<sup>1</sup> LED lifespan based on IESNA LM-80-08 results and calculated per IESNA TM-21-11 methodology.











ORDERING INFORMATION	Lead times will vary depending on options selected. Consult with your sales representative.			Examp	ole: TWS LED 1 50K 120 PE
TWS LED					
Series	Performance Package	Color Temperature (CCT)	Voltage	Control Options	Finish
TWS LED LED Wall Pack	1 1017 lumens	<b>50K</b> 5000K <sup>3</sup>	120 120 volts	PE Photoelectric Cell, Button Type	(blank) Dark Bronze







Notes

<sup>3</sup> Correlated Color Temperature (CCT) shown is nominal per ANSI C78,377-2008.

