## GE Consumer & Industrial **Lighting**

# GE ConstantColor® CMH® Mini Lamps

**\$33.00 to \$260.00\* per lamp**- and the widest range of Ceramic Metal Halide "mini" single-ended G8.5 lamps, from the GE 20-Watt up to 70-Watts.

#### Color uniformity lamp-to-lamp

Ceilings will look clean and bright, with minimal color variation lamp-to-lamp. ConstantColor® CMH® provides a consistent "white look" for color-critical applications such as retail display.

#### **Excellent color rendering**

Warm white light (>80 CRI @ 3000K) and crisp cool white (>90 CRI @ 4200K) are available for setting the desired look for the application.

#### **Highly efficient**

4 times more lumens per watt than comparable incandescent or halogen lamps.

#### Long life

Lamp life of 12,000 up to 15,000 hours provides for extended relamp cycles and reduced maintenance costs.

#### Point source of light

Compact quartz envelope allows for terrific fixture optics to maximize system efficiency.

\* Savings @ 10¢ kWh over the life of the lamp - \$33.00 using a 20 CMH® to replace a 75 watt halogen, \$260.00 using a 70 CMH® to replace a 250 watt halogen



Uniform, Consistent Color

Point Source for Design Flexibility

**Energy Savings** 

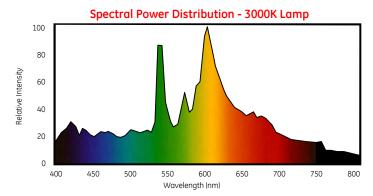


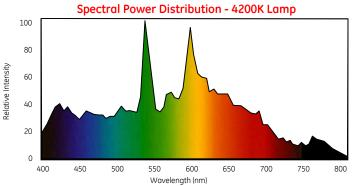


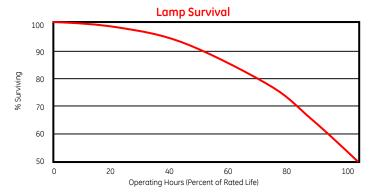
### ConstantColor® CMH® Mini Lamps

Product Information	20-Watt 3000K	39-Watt 3000K	39-Watt 4000K	70-Watt 3000K	70-Watt 4000K
Product Code	92696	90352	29698	92585	29701
Refer to ANSI Code	M156	M130	M130*	M98 or M139	M98 or M139
Description	CMH20/TC/U/830/G8.5	CMH39/TC/U/830/G8.5	CMH39/TC/U/842/G8.5	CMH70/TC/U/830/G8.5	CMH70/TC/U/942/G8.5
Physical Characteristics					
Burn Position	Universal	Universal	Universal	Universal	Universal
Bulb Designation	T4.5	T4.5	T4.5	T4.5	T4.5
Bulb Material	UVC Quartz				
Bulb Finish	Clear	Clear	Clear	Clear	Clear
Bulb Nominal Diameter, mm	14.5	14.5	14.5	14.5	14.5
Base Type	G8.5	G8.5	G8.5	G8.5	G8.5
Light Center Length, mm	52	52	52	52	52
Max. Overall Length, mm	85	85	85	85	85
Arc Gap Length, mm	3.35	4.70	4.30	7.40	5.50
Max. Bulb Temp C	340	410	410	590	590
Max Base Temp C	150	190	190	280	280
<u>Luminaire Characteristics</u>	<b>Enclosed Fixture Only</b>				
Electrical/Photometric Characteristics					
Nominal Lamp Watts	20	39	39	70	70
Nominal Lamp Volts	90	90	90	90	90
Nominal Lamp Amps	.226	.500	.500	.980	.980
Initial Lumens	1650	3400	3150	6200	6000
Mean Lumens (40% Rated Life)	1090	2300	2700	4400	4600
Average Rated Life (Hrs.) 10 Hrs./Sta	ort 12000	15000	12000	15000	15000
Color Rendering Index (Ra) CRI@K	81 @ 3000K	84 @ 3000K	88 @ 4200K	83 @ 3000K	90 @ 4200K
Warm-up time (Minutes) to 90%	2 Max	3 Max	3 Max	3 Max	3 Max
Hot Restart Time (Minutes) to 90%	3 Max	15 Max	15 Max	15 Max	15 Max
Chromaticity Coordinates: X	.435	.435	.375	.435	.375
Chromaticity Coordinates: Y	.400	.400	.370	.400	.370

<sup>\*</sup>Use Electronic Ballast for Optimized Performance







For additional product and application information, please consult GE's Website: <a href="https://www.gelighting.com">www.gelighting.com</a>

Information provided is subject to change without notice. Please verify all details with GE. All values are design or typical values when measured under laboratory conditions, and GE makes no warranty or guarantee, express or implied, that such performance will be obtained under end-use conditions.