### Premiere Fluorescent Full Body High Bay

### **FEATURES & SPECIFICATIONS**

### INTENDED USE

High efficiency T5 High Output or T8 fixtures engineered for premium performance in medium and high ceiling applications ideally suited for warehouses, manufacturing plants, sports facilities and retail spaces. A precision-formed reflector system available in either highly reflective mirror or enhanced white reflector achieve maximum light output for ceilings from 15 feet to 40 feet. The unique lamp arrangement is ideal for wide area lighting to put the light exactly where you need it with less fixtures. Based on ceiling height, these fixtures can replace an HID high bay using half of the wattage. Surface, pendant, chain or stem mounting. Optional wireguard allows easy lamp access. Highest quality materials and workmanship.

### SIZE W x L x H in inches (mm)

4 lamp: 11.4W x 48.1L x 3.6Dp 10 lamp: 20.4W x 48.1L x 3.6Dp 6 lamp: 16.4W x 48.1L x 3.6Dp 12 lamp: 20.4W x 48.1L x 3.6Dp

8 lamp: 16.4W x 48.1L x 3.6Dp

\*Dimensions are slightly different with Door Frame Option

### **LAMP**

4, 6, 8, 10 or 12 lamp positions

### CONSTRUCTION

Housing is 22 gauge prepainted steel. Air vents surround the ballast and lamps in the back of the fixture to maximize lamp and ballast performance, reliability and life. High reflective mirror or enhanced white reflectors are computer designed to maximize photometric performance and put the light where you need it. Reflector snaps into fixture with no tools and is easily removable for ballast maintenance. Access plate in the back makes wiring fast and hassle-free. Back of fixture is designed with built-in mounting holes for tong hanger, cable kit and surface mount. Uplight slots are optional to add uplight. Integral Occupancy Sensor is optional on 6 light series which is ideal for wire guard applications.

### **MOUNTING**

Designed for surface, pendant, stem or chain hanging. Mounting holes are provided for simple, fast installation. See Buyers Guide for list of all mounting options available and sold separately.

### **ELECTRICAL**

All ballasts are Class P rated and UL/CUL listed. Our ballasts are thermally protected, sound rated and tightly secured to chassis. Consult for the specific ballast required. Available in 120V, 277V, 347V and 480V.



Shown is SS Option with Integral Occupancy Sensor

Door Frame Option See Pages 8, 9 for More Information





### DOOR FRAME

Door Frame is 22 gauge prepainted steel snapped together and holds up to two accessory lens and wire guards. Door Frame is held to fixture with lift and shift assembly. A hole for a safety cable is provided.

Available for 4 light and 6 light versions.

### LISTING

UL/CUL listed. Ballasts available to meet CEE certified.

### TYPICAL OPTIONS AND ACCESSORIES

Emergency ballasts, Cord sets, whips, occupancy sensors, Hanging kits, Wire guards. Contact factory for additional options.

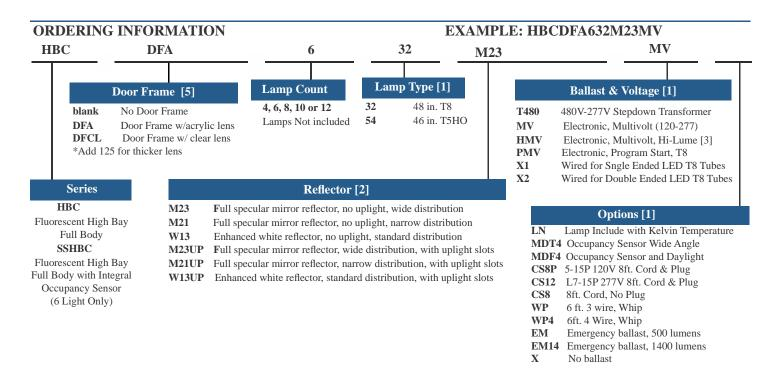
| Catal | 0.00 | Min  | nhai |
|-------|------|------|------|
| Catal | שטו  | INUL | пре  |
|       |      |      |      |

Notes:

### Premiere Fluorescent Full Body High Bay



Shown is SS Option with Integral Occupancy Sensor



### Notes

- [1] See current Buyer's Guide for additional ballast, lamp and other options.
- [2] Custom reflectors available to create any light distribution.
- [3] HiLume and LoLume ballasts available for T8 lamps only.
- [4] Available in bulk pack
- [5] 4 OR 6 LIGHT ONLY

See Buyers Guide for all options Note: EM14 required for T5HO lamps. Consult factory for occupancy and daylight sensors.

| Catalog Number: |  |
|-----------------|--|
| Notes:          |  |

### Premiere Fluorescent Full Body High Bay



### **4 LIGHT**



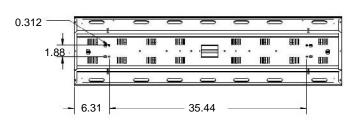
4 Light T8 with Mirrored Reflector



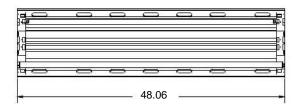
**Back of Fixture** 

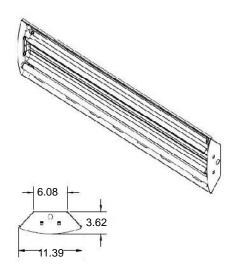


4 Light T8 with White Reflector with Uplight Slots










Catalog Number:

Notes:

### Premiere Fluorescent Full Body High Bay

### 6 LIGHT



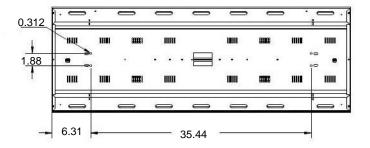


6 Light T5 with Integral Occupancy Sensor and Mirrored Reflector

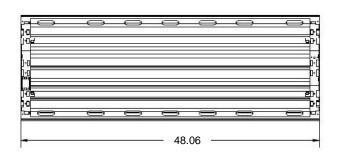




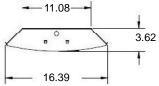
Close-up of Integral Occupancy Sensor in 6 Light Only





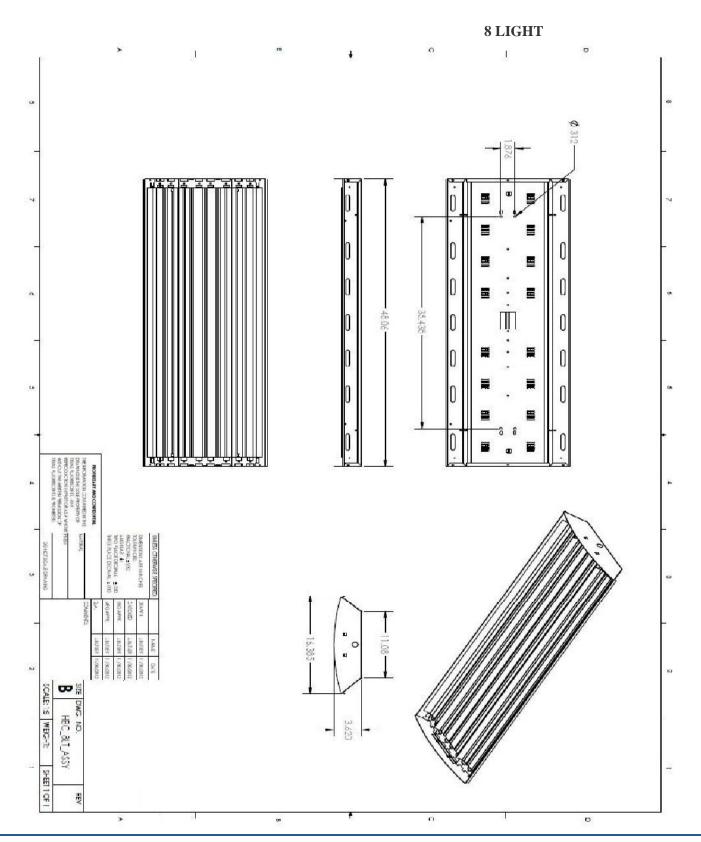




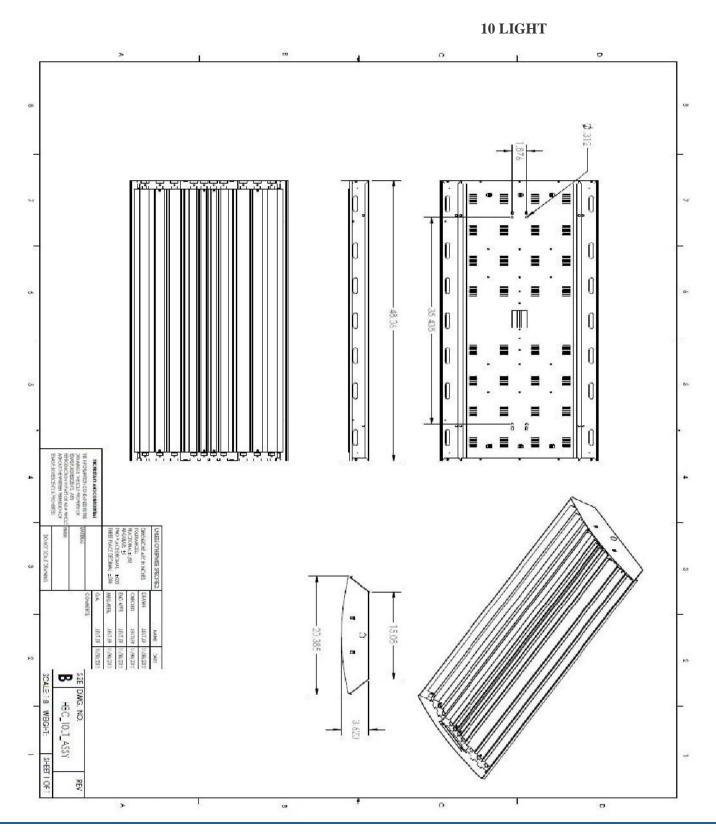


| Catal | og | N | u | m | ber: |  |
|-------|----|---|---|---|------|--|
|       |    |   |   |   |      |  |

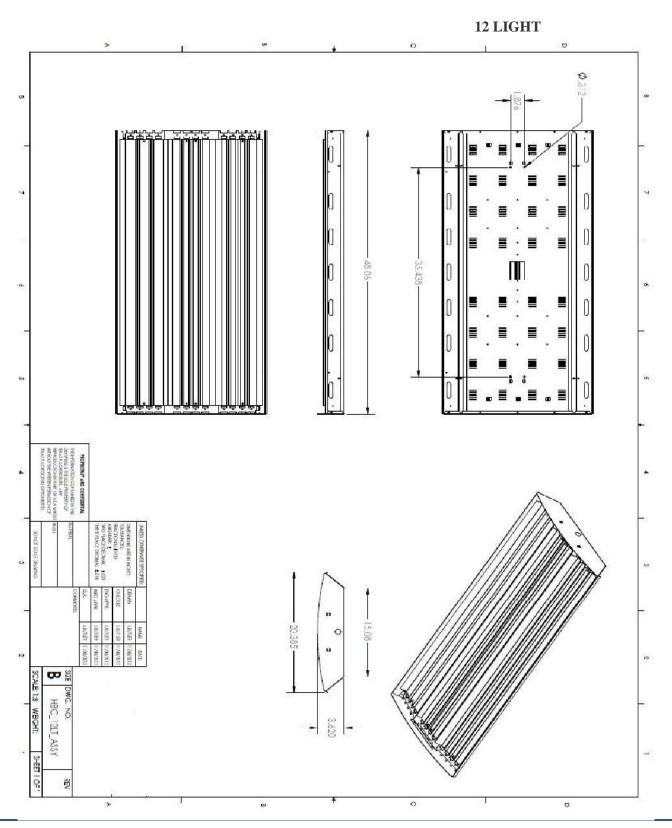
Notes:



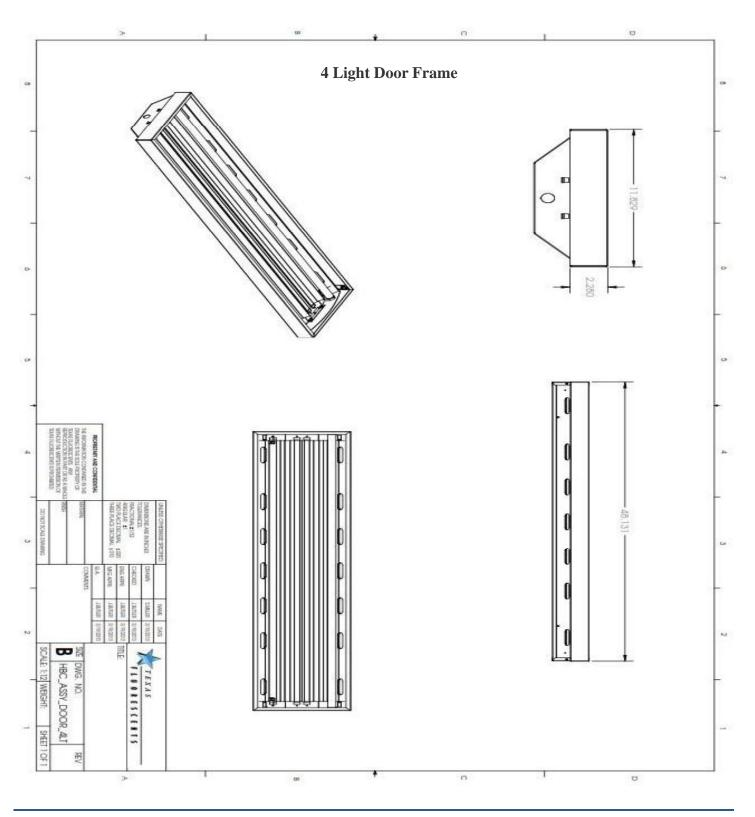
| Catalog Number: |  |
|-----------------|--|
| Notes:          |  |



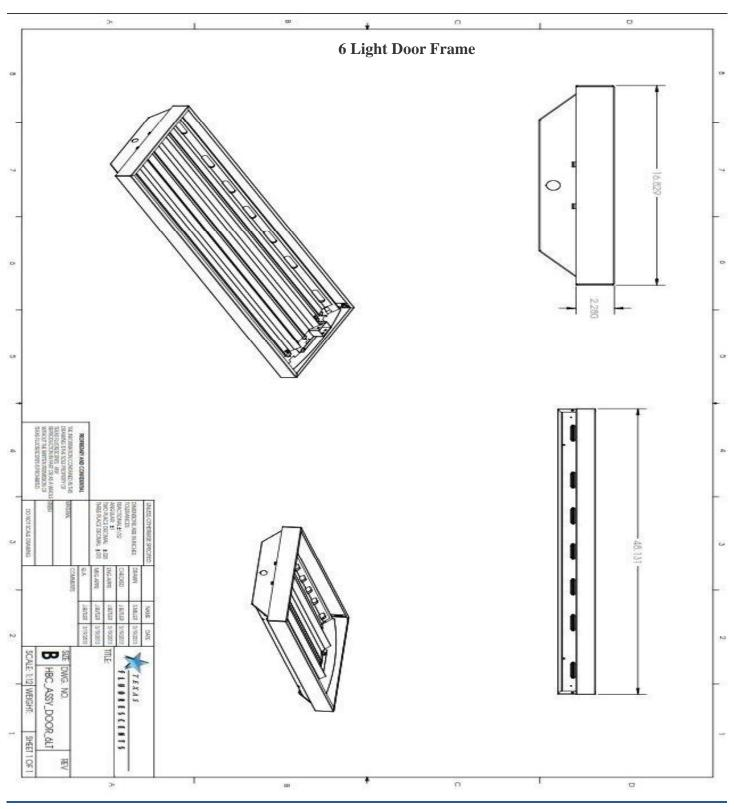
| Catalog Number: |  |
|-----------------|--|
| Notes:          |  |



| Catalog Number: | _ |
|-----------------|---|
| Notes:          |   |



| Catalog Number: | _ |
|-----------------|---|
| Notes:          |   |



| Catalog Number: |  |
|-----------------|--|
| Notes:          |  |