One and Two-Circuit Track System

Source: 2400W each circuit

120V input

### PRODUCT DESCRIPTION

Low profile, extruded aluminum track with 20-Amp rated flat, solid integral conductors. Variety of connectors and accessory parts available.

NOTE: Nora Track is not approved for use with remote transformers. Low voltage fixtures require a transformer for each fixture, can be purchased as a separate item or a fixture with transformer included.

### SPECIFICATION

**Extrusion:** 0.030 die cast aluminum construction with 0.045 PVC insulators holding 12-gauge flat conductor wiring. Polarity groove is located on face of track to indicate location of grounding conductor.

**Polarity Groove:** Each track section includes a groove on the surface of the extrusion. This groove must be continous throughout the track run. Track heads also have a polarity groove, which must coincide with the track's polarity groove.

Mounting: The track may be surface, stem, or cable mounted. All lengths of track can be field cut. Surface mounting hardware included with each track section.

**Compatibility:** Nora track system is compatible with Halo, Catalina, Hampton Bay, Halo-Edison, or any other brand configured to Halo 3-wire track configuration.

**NOTE:** Wands and monopoint canopies are generally not compatible with other manufacturers.

#### ELECTRICAL

### Input Voltage: 120V

Wattage: 2400W each circuit

**Dimming:** Nora track may be dimmed with any approved incandescent, magnetic low voltage, or electronic low voltage controls, depending on the track fixtures being used. If using two dimming switches on NT-2300 two-circuit track, only apply a single phase neutral to the shared common wire on the track rail. Do not attempt to use 3-way or multi-phase neutral if dimming.

#### LISTING

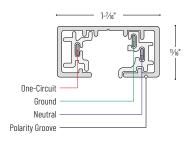
cULus Listed for Dry Locations



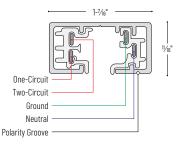
One-Circuit Track System	Two-Circuit Track System
Track Length / Finish	Track Length / Finish
NT-301B = 2' Track, Black (actual length: 24-1⁄4")	NT-2301B = 2' Track, Black (actual length: 24-1/4")
NT-301BZ = 2' Track, Bronze (actual length: 24-1/4")	NT-2301S = 2' Track, Silver (actual length: 24-1/4")
NT-301N = 2' Track, Natural Metal (actual length: 24-¼")	NT-2301W = 2' Track, White (actual length: 24-1/4")
NT-301S = 2' Track, Silver (actual length: 24-1/4")	NT-2302B = 4' Track, Black (actual length: 48-1/4")
NT-301W = 2' Track, White (actual length: 24-1/4")	NT-2302S = 4' Track, Silver (actual length: 48-1/4")
NT-302B = 4' Track, Black (actual length: 48-1⁄4")	NT-2302W = 4' Track, White (actual length: 48-1/4")
NT-302BZ = 4' Track, Bronze (actual length: 48-1⁄4")	NT-2303B = 6' Track, Black (actual length: 72-1/4")
NT-302N = 4' Track, Natural Metal (actual length: 48-1/4")	NT-2303S = 6' Track, Silver (actual length: 72-1/4")
NT-302S = 4' Track, Silver (actual length: 48-1/4")	NT-2303W = 6' Track, White (actual length: 72-1/4")
NT-302W = 4' Track, White (actual length: 48-1/4")	NT-2304BA = 8' Track, Black (actual length: 92-3/8")
NT-303B = 6' Track, Black (actual length: 72-1/4")	NT-2304S = 8' Track, Silver (actual length: 96-1/4")
NT-303N = 6' Track, Natural Metal (actual length: 72-1/4")	NT-2304WA = 8' Track, White (actual length: 92-3/8")
NT-303S = 6' Track, Silver (actual length: 72-1/4")	NT-2331KB = 12' Track Kit, Black finish
NT-303W = 6' Track, White (actual length: 72-1/4")	(includes (2) 6' sections and straight connector)
NT-304BA = 8' Track, Black (actual length: 92-3%")	NT-2331KS = 12' Track Kit, Silver finish
NT-304BZA = 8' Track, Bronze (actual length: 92-3%")	(includes (2) 6' sections and straight connector)
NT-304N = 8' Track, Natural Metal (actual length: 96-1/4")	NT-2331KW = 12' Track Kit, White finish
NT-304SA = 8' Track, Silver finish (actual length: 92-3/8")	(includes (2) 6' sections and straight connector)
NT-304WA = 8' Track, White finish (actual length: 92-3/8")	
NT-331B = 12' Track, Black finish (actual length: 144-¼")	
NT-331S = 12' Track, Silver finish (actual length: 144-1/4")	
NT-331W = 12' Track, White finish (actual length: 144-1/4")	
NT-331KB = 12' Track Kit, Black finish	
(includes (2) 6' sections and straight connector)	
NT-331KS = 12' Track Kit, Silver finish	
(includes (2) 6' sections and straight connector)	
NT-331KW = 12' Track Kit, White finish	
(includes (2) 6' sections and straight connector)	

## Type Project Catalog No. Notes

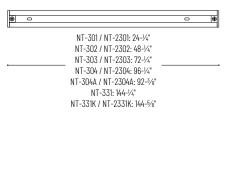




One-Circuit Track



#### Two-Circuit Track




#### Example: NT-302B = 4' One-Circuit Track, Black finish

▲ 6505 G T 1 000

NG

One and Two-Circuit Track System Accessories

## Type Project Catalog No.



Live End Feed

Circuit	Finish
NT-316 = One-Circuit	B = Black
NT-2316* = Two-Circuit	S = Silver
	W = White

To start a run. Adds 2-3/4" to length. Left hand polarity available for daisy chain applications (NT-2316/L).



Live End Conduit Connector

Circuit	Finish
NT-328 = One-Circuit	B = Black
NT-2328* = Two-Circuit	S = Silver
	W = White

Accepts standard 1⁄2" conduit fitting. Use the surface conduit feed trade-size conduit fitting. Left hand polarity available for daisy chain applications (NT-328/L).



T-Bar End Feed Circuit Finish NT-348 = One-Circuit B = Black NT-2348 = Two-Circuit S = Silver

W = White To start a run. Top three knockouts. Mounting hardware included.



L-Connector Circuit Finish NT-313 = One-Circuit B = Black NT-2313 = Two-Circuit S = Silver W = White

Connects two track sections at 90°. Field adjustable for right or left hand polarity. Cover included to change to I-Connector.



Live End Feed with Cover	
Circuit	Finish
NT-311 = One-Circuit	B = Black
NT-2311 = Two-Circuit	S = Silver
	W = White

Live end to start a run. Mounting hardware included.



Live End Feed with Canopy Circuit Finish

NT-352 = One-Circuit B = Black NT-2352 = Two-Circuit S = Silver W = White Live end to start a run. Mounting hardware

Straight Connector

included.

Circuit Finish NT-310 = One-Circuit B = Black NT-2310 = Two-Circuit S = Silver W = White

Joins two track sections end to end. Cannot be used as a power feed. Adds 1/8" to length.



T-Connector	
Circuit	Finish
NT-314 = One-Circuit NT-2314* = Two-Circuit	B = Black S = Silver W = White
Connects three track sections in a T configuration. Can be used as a powder feed.	

Notes

Floating Canopy Feed Circuit

Circuit	Finish
NT-307 = One-Circuit	B = Black
NT-2307 = Two-Circuit	S = Silver
	W = White

Connects track to existing outlet box anywhere along the track. Mounting hardware included



Current Limiting Feed with Circuit Breaker

Circuit	Finish
NT-348 = One-Circuit End Feed	B = Black
NT-358 = One-Circuit In-Line Feed	S = Silver (End Feed only)
NT-2348 = Two-Circuit End Feed	W = White
NT-2358 = Two-Circuit In-Line Feed	




Live End Feed with Cord and Plug Set Circuit Finish

onour	1 111011
NT-321 = One-Circuit	B = Black
	S = Silver
	W = White

Live end 10A 1200W max. with 12' grounded cord and plug. (Not UL Listed)




	Breaker
	/0.5A = 0.5A (End Feed only)
)	<b>/1A</b> = 1A
	/2.5A = 2.5A
	<b>/5A</b> = 5A
	/7.5A = 7.5A
	<b>/10A</b> = 10A
	<b>/12A</b> = 12A
	<b>/14A</b> = 14A



Flexible Connector

Circuit	Finish
NT-309 = One-Circuit	B = Black
NT-2309 = Two-Circuit	S = Silver
	W = White

Connecting two tracks at any angle up to 90°. Can be used as a power feed.



W = White Connects four track sections in a cross configuration. Can be used as a powder feed. Adds 4" to length.

S = Silver



Circuit	Finish
NT-312 = One-Circuit NT-2312 = Two-Circuit	B = Black S = Silver W = White

Joins two track sections together end to end. Can be used as a power feed. Adds 4" to length.



Dead End Cap	
Circuit	Finish
NT-318 = One-Circuit	B = Black
NT-2318* = Two-Circuit	S = Silver
	W = White
т. т. · · · ·	

To end a run. Two are included with each track.

\* Note: All two-circuit track connectors are supplied as right polarity, for left polarity add "/L" suffix



One and Two-Circuit Track System Accessories

Туре Project Catalog No. Notes









Pendant Assembly Kit

Length	Finish	
NT-305 = 18"	B = Black	
NT-306 = 24"	S = Silver	
NT-336 = 36"	W = White	
NT-329 = 48"		
NT-372 = 72"		
NT-396 = 96"		

Suspends track from ceiling, 4' maximum distance between pendant assembly kits.



Wire Way Cover Description Finish NT-326 = Wire Way Cover B = Black S = Silver

W = White For track to be wired through stem. Use one for each live end used.



Outlet Adapter Description Finish NT-327 = Outlet Adapter B = Black S = Silver W = White

Allows a power outlet to be placed on the track. (Not UL Listed)

Replacement Stem for Pendant Assmebly Finish Length

NRA-132/24 = 24"	B = Black
NRA-132/48 = 48"	S = Silver
NRA-132/72 = 72"	W = White
NRA-132/96 = 96"	
NRA-82 = Stem Coupler	

To replace existing or field damaged stem in pendant assembly kit. Use NRA-82 coupler to join two stems together.



Outlet Box Cover

- Description Finish NT-320 = Outlet Box Cover B = Black S = Silver
- W = White Can be used at any feed connection (live,
- straight, L, T or X). Screws included.



Utility Hook	
Description	Finish
NT-308 = Utility Hook	B = Black
	S = Silver
	W = White
For chain hung fixtures up to	30 lbs.

### Slope Pendant Adapter

Description	Finish	
NT-349 = Slope Pendant	B = Black	
	S = Silver W = White	

Allows pendant assembly kit (NT-305, NT-306, NT-336, NT-329) to hang straight down from ceiling. Can be used to feed power to track.

### Aircraft Cable Suspension Kit

Length	
NT-355/8 = 8	

NT-355/20 = 20'

Suspends track from high ceiling applications with ¼" - 20 threaded coupling. Supplied with T-Bar mounting clip, ceiling plate, aircraft cable and couplers.



#### T-Bar Attachment Clip

Size NT-332 = 15/16" T-Bar Clip

To attach track to T-Bar drop ceiling.



Pendant Adapter		
Description	Finish	
NT-368 = Pendant Adapter	B = Black	
	S = Silver	
	W = White	
Allows a pendant to be powered from track.		

Adapter extends 2" from the track. Maximum Weight: 5 lb



One and Two-Circuit Track System Accessories

Туре Project Catalog No. Notes









#### Versa QuickJack Adapter

Description	Finish
NT-370 = QuickJack Adapter	B = Black
	S = Silver
	W = White

Contains female QuickJack adapter. Accepts all fixtures with male QuickJack adapter. Includes electronic transformer/driver rated for 0-60W.



Monopoint for Line Voltage Fixtures

Description	Finish	
NT-319 = Square Monopoint	B = Black	
NT-366 = Round Monopoint	S = Silver	
	W = White	

Allows the installation of line voltage track fixture/pendant without a track - not suitable for all products. Mounts permanently to outlet box.

# Extension Rod Length Finish

/	
NT-322/12 = 12"	B = Black
	W = White
NT-322 = 18"	B = Black
NT-323 = 24"	S = Silver
NT-324 = 36"	W = White
NT-325 = 48"	

Extends track fixture from track. Also available by special order, factory installed extension rods to 48".



Monopoint for Versa Low Voltage Fixtures Description Finish

Description	1 million
NT-337 = Square Monopoint	B = Black
	S = Silver
	W = White

Allows the installation of one NTLE-200 Versa series track fixture without a track. Mounts permanently to outlet box. 10 lbs. max weight.

### 18" Flexible Extension Rod

Length	Finish	
<b>NT-330</b> = 18" Flexible	B = Black W = White	
For use only with NTH-618	Extends track fixture	

from track. Cannot be used with NTL-200 series low voltage track fixtures.

## Slope Adapter Description

	Description Finish	
	NT-333 = H Fixture to H Track	B = Black
	NT-334 = J Fixture to H Track	S = Silver
NT-335* = H Fixture to J Track W = \		W = White
	Used to extend track fixture on a sli	ne ceilina

extend track fixture on \*NT-335 not available in silver finish



Monopoint for Double Locking Fixtures Finish Description NT-

-380 = Round Monopoint	B = Black
	W = White

Allows the installation of double locking track fixture without a track - not suitable for all products. Mounts permanently to outlet box. Compatible fixtures: NTE-854, NTE-855, NTE-880, NTH-910, NTH-920, NTH-930



Monopoint for Aiden Track Head (NTE-850) F :-- : - I-

Description	Finish
NT-379 = Round Monopoint	B = Black
	S = Silver
	W = White

Allows the installation of Aiden Track Head without a track - not suitable for all products. Mounts permanently to outlet box. Compatible fixture: NTE-850

