NT-300 & NT-2300 Series Single & Dual Circuit Track System & Accessories

PRODUCT DESCRIPTION

Low profile, extruded aluminum track with 20-Amp rated flat, solid integral conductors. Variety of connectors and accessory parts available.

Note: Nora Track is not approved for use with remote transformers. Low voltage fixtures required a transformer for each fixture, can be purchased as a separate item or a fixture with transformer included.

CONSTRUCTION

Extrusion

0.030 die cast aluminum construction with 0.045 PVC insulators holding 12-gauge flat conductor wiring. Polarity groove is located on face of track to indicate location of grounding conductor.

Electrical

Single circuit: 2400 watts.

Dual circuit: 4800 watts - 2400 maximum each circuit

120V 60Hz

Polarity Groove

Each track section includes a groove on the surface of the extrusion. This groove must be continous throughout the track run. Track heads also have a polarity groove, which must coincide with the track's polarity groove.

Compatibility

Nora track system is compatible with Halo, Catalina, Hampton Bay, Halo-Edison, or any other brand configured to Halo 3-wire track configuration.

Note: Wands and monopoint canopies are generally not compatible with other manufacturers.

Dimming

Nora track may be dimmed with any approved incandescent, magnetic low voltage, or electronic low voltage controls, depending on the track fixtures being used. If using two dimming switches on NT-2300 two-circuit track, only apply a single phase neutral to the shared common wire on the track rail. Do not attempt to use 3-way or multi-phase neutral if dimming.

Labels and Listings

UL Listed for indoor, dry location



ENORALIGHTING.

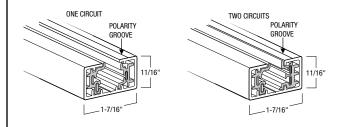
Type

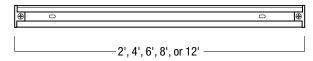
Project

Catalog No.

Lamp/Wattage

DIMENSIONS





Length: 2', 4', 6', 8', 12' Height: 11/16" Width: 1-7/16"

Create a complete catalog number: Example: NT-302B

One-Circuit Track - select one from each column

Olic-Olicult Hack - Sciect one hom each column		
Length	Finish	
NT-301 = 2'	B = Black	
NT-302 = 4'	BZ = Bronze	
NT-303* = 6'	N = Natural Metal	
NT-304 = 8'	S = Silver	
NT-331** = 12'	W = White	

* not available in Bronze

** not available in Bronze, Natural Metal

Two-Circuit Track - select one from each column

Length	Finish
NT-2302 = 4'	B = Black
NT-2303 = 6'	S = Silver
NT-2304 = 8'	W = White
NT-2331^ = 12'	

^ not available in Silver

Track System Accesories

One-Cir	cuit	Two-Ci	rcuit
NT-307	NT-315	NT-2307	NT-2315
NT-309	NT-316	NT-2309	NT-2316
NT-310	NT-321	NT-2310	NT-2321
NT-311	NT-328	NT-2311	NT-2328
NT-312	NT-348	NT-2312	NT-2348
NT-313	NT-352	NT-2313	NT-2352
NT-314	NT-358	NT-2314	NT-2358



Single Circuit Feed Connector for Track Systems

NT-307 - Floating Canopy Feed NT-309 - Flexible Connector NT-310 - Straight Connector Connecting two tracks at any angle up to 90°. Can be used as a power feed. Add 7-1/2" to length. Connects track to existing outlet box To connect two track sections end to end. anywhere along the track. Mounting hardware included. Cannot be used a power feed. Add 1/8" to Finishes: Black (B), Silver (S), White (W) Finishes: Black (B), Silver (S), White (W) Finishes: Black (B), Silver (S), White (W) NT-311 - End Feed with Cover NT-312 - I-Connector NT-313 - L-Connector To connect two track sections at a 90° angle. Field adjustable for right or left polarity. Can be used as a power feed. Add 2-3/4" to Live end to start a run with separate junction box cover. Mounting hardware included. To connect two track sections together in a straight line. Add 4" to length, can be used as a power feed. Finishes: Black (B), Silver (S), White (W) Finshes: Black (B), Silver (S), White (W) Finishes: Black (B), Silver (S), White (W) Canopy: 4-15/16" sq. NT-314 - T-Connector NT-315 - X-Connector NT-316 - End Feed To connect three sections in a T configura-tion. Field adjustable for right or left polarity. To connect four track sections in a X configuartion. Can be used a power feed. Add 4"



to length.

Finishes: Black (B), Silver (S), White (W)

Can be used as a power feed.

Finishes: Black (B), Silver (S), White (W)

To start a run. Add 2-3/4" to length.

Single Circuit Feed Connector for Track Systems NT-321 - Cord and Plug Set NT-328 - Live End Conduit Connector NT-348 - T-Bar Feed (Right Polarity)

NT-328/L - Live End Conduit Connector (Left Polarity) Accepts standard 1/2" trade-size conduit fiiting. Use with surface conduit feed. Live end feed with cord and 3-prong plug. To start a run on a T-Bar type ceiling. 10-Amp 12-foot ground cord. Mounting hardware included. Finishes: Black (B), Silver (S), White (W) Length of Cord: 12' Finishes: Black (B), Silver (S), White (W) Length: 4-1/4" Knockout: 7/8" Finishes: Black (B), Silver (S), White (W) Size: 4-1/4" sq. Depth: 1-1/8" NT-348/A - End Feed w/Current Limiter NT-352 - End Feed w/ attached Cover NT-358/A - In-Line Feed w/Current Limiter Energy code compliant with circuit breaker to limit the current load. Specify Amperage. Energy code compliant with circuit breaker to limit the current load. Specify Amperage. Live end to start a run with attached junction box cover. Mounting hardware included. Amperage: 1A, 2.5A, 5A, 7.5A, 10A, 12A, 14A Finishes: Black (B), Silver (S), White (W) Size: 4-1/2" sq. Depth: 1-1/2" Amperage: 1A, 2.5A, 5A, 7.5A, 10A, 12A, 14A Finishes: Black (B), Silver (S), White (W) Size: 4-1/2" sq. Depth: 1-1/2" Finishes: Black (B), Silver (S), White (W) Size: 4-3/16" x 4-1/8" NT-318 - Dead End Cap To end a run.

Dual Circuit Feed Connector for Track Systems NT-2307 - Floating Canopy Feed NT-2309 - Flexible Connector NT-2310 - Straight Connector Connecting two tracks at any angle up to 90° . Can be used as a power feed. Add 7-1/2" to length. Connects track to existing outlet box To connect two track sections end to end. anywhere along the track. Mounting hardware included. Cannot be used a power feed. Add 1/8" to Finishes: Black (B), Silver (S), White (W) Finishes: Black (B), Silver (S), White (W) Finishes: Black (B), Silver (S), White (W) NT-2313L - L-Connector Left Polarity NT-2313R - L-Connector Right Polarity NT-2311 - End Feed with Cover NT-2312 - I-Connector To connect two track sections at a 90° angle. Field adjustable for right or left polarity. Can be used as a power feed. Add 2-3/4" to To connect two track sections together in a straight line. Add 4" to length, can be used as Live end to start a run with separate junction box cover. Mounting hardware included. a power feed. Finishes: Black (B), Silver (S), White (W) Finshes: Black (B), Silver (S), White (W) Finishes: Black (B), Silver (S), White (W) Canopy: 4-15/16" sq. NT-2314L - T-Connector Left Polarity NT-2314R - T-Connector Right Polarity NT-2315 - X-Connector NT-2316 - End Feed

To connect four track sections in a X configuartion. Can be used a power feed. Add 4"

Finishes: Black (B), Silver (S), White (W)

to length.



To connect three sections in a T configuration. Field adjustable for right or left polarity.

Finishes: Black (B), Silver (S), White (W)

Can be used as a power feed.

To start a run. Add 2-3/4" to length.

Dual Circuit Feed Connector for Track Systems

NT-2321 - Cord and Plug Set NT-2328 - Live End Conduit Connector NT-2348 - T-Bar Feed (Right Polarity)

NT-2328/L - Live End Conduit Connector (Left Polarity) Accepts standard 1/2" trade-size conduit fiiting. Use with surface conduit feed. Live end feed with cord and 3-prong plug. To start a run on a T-Bar type ceiling. 10-Amp 12-foot ground cord. Mounting hardware included. Finishes: Black (B), Silver (S), White (W) Length of Cord: 12' Finishes: Black (B), Silver (S), White (W) Length: 4-1/4" Knockout: 7/8" Finishes: Black (B), Silver (S), White (W) Size: 4-1/4" sq. Depth: 1-1/8" NT-2348/A - End Feed w/Current Limiter NT-2352 - End Feed w/ attached Cover NT-2358/A - In-Line Feed w/Current Limiter Energy code compliant with circuit breaker to limit the current load. Specify Amperage. Energy code compliant with circuit breaker to limit the current load. Specify Amperage. Live end to start a run with attached junction box cover. Mounting hardware included. Amperage: 1A, 2.5A, 5A, 7.5A, 10A, 12A, 14A Finishes: Black (B), Silver (S), White (W) Size: 4-1/2" sq. Depth: 1-1/2" Amperage: 1A, 2.5A, 5A, 7.5A, 10A, 12A, 14A Finishes: Black (B), Silver (S), White (W) Size: 4-1/2" sq. Depth: 1-1/2" Finishes: Black (B), Silver (S), White (W) Size: 4-3/16" x 4-1/8" NT-2318 - Dead End Cap



To end a run.

Suspension and Accessories for Track System

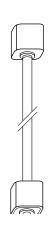
NT-305 - 18" Pendant Assembly Kit NT-306 - 24" Pendant Assembly Kit NT-336 - 36" Pendant Assembly Kit NT-329 - 48" Pendant Assembly Kit



Stems are 5/16" hollow rod with right hand screw threading. Kit includes stem, canopy, cover for back side of track and hardware. Minimum 2 pendants per track up to 4' track section or 1 per end then every 4' thereafter.

Finishes: Black (B), Silver (S), White (W)

NT-322 - 18" Extension Rod NT-323 - 24" Extension Rod NT-324 - 36" Extension Rod NT-325 - 48" Extension Rod



For use with line voltage track fixtures to extend track head or with low voltage NTL-2200 transformer and fixture combination.

Finishes: Black (B), Silver (S), White (W)

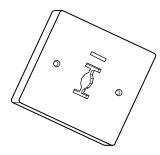
NT-308 - Utility Hook



Non-electrical, for chain hung fixtures up to 30 lbs.

Finishes: Black (B), Silver (S), White (W)

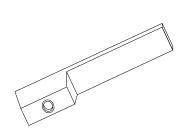
NT-319 - Monopoint Power Feed



For use with line voltage fixtures, NTH series. Mount to outlet box.

Finishes: Black (B), Silver (S), White (W) Size: 4-1/2" sq.

NT-326 - Wire Way Cover



Covers pendant mount lead on back side of track. Use one for each live end.

Finishes: Black (B), Silver (S), White (W) Length: 8-1/8" Width: 1-1/4"

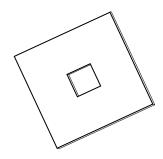
NT-317 - Track Adapter



For use with NRA-84 (black) or NRA-85 (white) strain relief for pendant cord fixtures (not included)

Finishes: Black (B), Silver (S), White (W)

NT-320 - Outlet Box Cover



For use with any electrical feed connectors.

Finshes: Black (B), Silver (S), White (W)

Size: 4-15-16" sq.

NT-327 - Outlet Adapter

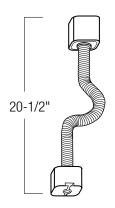


Allows 3-prong power outlet on track



Suspension and Accessories for Track System

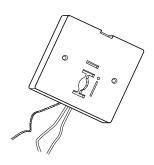
NT-330 - 18" Flexible Extension



Extends track head from track. For use only with NTL-2200 series or smaller weight track fixtures

Finishes: Black (B), Silver (S), White (W)

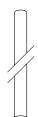
NT-337 - Monopoint Power Feed



For use with low voltage fixtures, NTL series. Must be used with NTL-2200 transformer.

Finishes: Black (B), Silver (S), White (W) Size: 5-5/16" sq. Depth: 7/16"

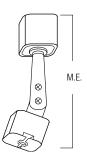
NRA-132/48 - 48" Replacement Stem NRA-132/72 - 72" Repalcement Stem NRA-132/96 - 96" Replacement Stem



To extend the track from ceiling in custom deisngs.

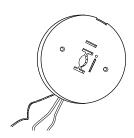
Finishes: Black (B), Silver (S), White (W)

NT-333 - Slope Adapter - for 3-wire track w/3-wire track head. ME 4-3/4" NT-333 - Slope Adapter - for 2-wire track w/3-wire track head. ME 4-3/4" NT-333 - Slope Adapter - for 3-wire track w/2-wire track head. ME 4-3/4"



Finishes: Black (B), Silver (S), White (W)

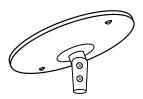
NT-347 - Monopoint with Integral Transformer



50W electronic transformer included in monopoint. Allows for one low voltage track NTL-2200 series track head. Mounts permanently to outlet box.

Finishes: Black (B), Silver (S), White (W) Size: 4-1/2" Dia. Depth: 1-1/8"

NT-349 - Slope Pendant Adapter



Allows pendant assembly kit (NT-305, NT-306, NT-336, NT-329) to hang straight down from sloped ceiling.

Finishes: Black (B), White (W)

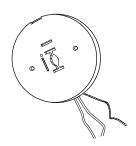
NT-355/8 - 96" Aircraft Cable Suspension Kit NT-355/20 - 240" Aircraft Cable Suspension Kit



Kits are available in 8' or 20' field adjustable steel cable. Coupler attaches to T-Bar mounting clip or stud that mounts to ceiling. T-Bar clip and hanger bolt are included with mounting hardware.

Finish: White (W)

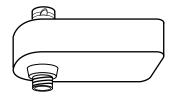
NT-366 - Monopoint Power Feed



For use with line voltage fixture, NTH series. Mounts to outlet box.

Finshes: Black (B), White (W) Size: 4-15/16" Dia. Depth: 7/16"

NT-370 - Transformer with QuickJack



For use with NRS66 series QuickJack fixtures. Dimmable only with electronic low voltage dimming control.



Flat back & round cylinder only. Finish: Black (B) Mt-340 - Barn Door for R/PAR38 Flat back & round cylinder only. Finish: Black (B) Must be used with Nt-344 holder. Finish: Black (B) Nt-342 - Black Louver for R/PAR30 Must be used with Nt-344 holder. Finish: Black (B) Nt-344 - Holder for for R/PAR20 Nt-345 - Holder for for R/PAR30 Nt-346 - Holder for for R/PAR38 Flat back & round cylinder only. Finish: Black (B) Flat back & round cylinder only. Finish: Black (B) Flat back & round cylinder only.	Suspension and Accessories for Track System				
Finish: Black (B) NT-341 - Black Louver for R/PAR20 NT-342 - Black Louver for R/PAR30 NT-343 - Black Louver for R/PAR38 Must be used with NT-344 holder. Finish: Black (B) Must be used with NT-345 holder. Finish: Black (B) NT-344 - Holder for for R/PAR20 NT-345 - Holder for for R/PAR30 NT-346 - Holder for for R/PAR38 Flat back & round cylinder only. Flat back & round cylinder only. Flat back & round cylinder only.	NT-338 - Barn Door for R/PAR20	NT-339 - Barn Door for R/PAR30	NT-340 - Barn Door for R/PAR38		
Finish: Black (B) NT-341 - Black Louver for R/PAR20 NT-342 - Black Louver for R/PAR30 NT-343 - Black Louver for R/PAR38 Must be used with NT-344 holder. Finish: Black (B) Must be used with NT-345 holder. Finish: Black (B) NT-344 - Holder for for R/PAR20 NT-345 - Holder for for R/PAR30 NT-346 - Holder for for R/PAR38 Flat back & round cylinder only. Flat back & round cylinder only. Flat back & round cylinder only.					
Must be used with NT-344 holder. Finish: Black (B) NT-345 - Holder for for R/PAR30 NT-346 - Holder for for R/PAR38 NT-346 - Holder for for R/PAR38 Flat back & round cylinder only. NT-341 - Black Louver for R/PAR30 NT-343 - Black Louver for R/PAR38 NT-343 - Black Louver for R/PAR38 NT-344 - Holder. Finish: Black (B) NT-345 - Holder for for R/PAR30 NT-346 - Holder for for R/PAR38	Flat back & round cylinder only.	Flat back & round cylinder only.	Flat back & round cylinder only.		
Must be used with NT-344 holder. Finish: Black (B) NT-344 - Holder for for R/PAR20 NT-345 - Holder for for R/PAR30 NT-346 - Holder for for R/PAR38 Flat back & round cylinder only. Flat back & round cylinder only. Flat back & round cylinder only.	Finish: Black (B)	Finish: Black (B)	Finish: Black (B)		
Finish: Black (B) NT-344 - Holder for for R/PAR20 NT-345 - Holder for for R/PAR30 NT-346 - Holder for for R/PAR38 Flat back & round cylinder only. Flat back & round cylinder only.	NT-341 - Black Louver for R/PAR20	NT-342 - Black Louver for R/PAR30	NT-343 - Black Louver for R/PAR38		
Finish: Black (B) NT-344 - Holder for for R/PAR20 NT-345 - Holder for for R/PAR30 NT-346 - Holder for for R/PAR38 Flat back & round cylinder only. Flat back & round cylinder only.					
NT-344 - Holder for for R/PAR20 NT-345 - Holder for for R/PAR30 NT-346 - Holder for for R/PAR38 Flat back & round cylinder only. Flat back & round cylinder only.	Must be used with NT-344 holder.	Must be used with NT-345 holder.	Must be used with NT-346 holder.		
Flat back & round cylinder only. Flat back & round cylinder only.	Finish: Black (B)	Finish: Black (B)	Finish: Black (B)		
Flat back & round cylinder only. Flat back & round cylinder only. Flat back & round cylinder only.	NT-344 - Holder for for R/PAR20	NT-345 - Holder for for R/PAR30	NT-346 - Holder for for R/PAR38		
Finish: Black (B) Finish: Black (B) Finish: Black (B)	Flat back & round cylinder only.	Flat back & round cylinder only.	Flat back & round cylinder only.		
	Finish: Black (B)	Finish: Black (B)	Finish: Black (B)		



Suspension and Accessories for Track System

	for Irack System	N= 000 ND/0 N 1 0 1 1 1
NT-350 - Black Snoot	NT-351 - Beam Concentrator	NT-360 - MR16 Mesh Shield NT-361 - Flange/Ring Holder NT-361X - Mesh Shield & Ring Combination
1-1/8"		
For use with NTL-217 or NTL-211. Reduces glare and spill light.	For use with MR16/FL lamp. Concentrates beam to produce well-defined round spot of lighting. Includes four round beam templates for choice of beam size. For use with NTL-215 or NTL-2215.	
Finish: Black (B)	Finish: Black (B)	
NT-362 - MR16 Honeycomb Louver	NT-363 - MR16 Relamping Tool	NT-365 - JC Frosted Lamp Shield
Finish: Black (B) Diameter: 2"		For use with European Collection.
NRA-82 - Stem Coupler	NRA-84 - Strain Relief (Black) NRA-84S - Strain Relief (Silver) NRA-85 - Strain Relief (White)	NRA-132/48 - 48" Pendant Stem NRA-132/72 - 72" Pendant Stem NRA-132/96 - 96" Pendant Stem
NRA-82 - Stem Coupler	NRA-84 - Strain Relief (Black) NRA-84S - Strain Relief (Silver) NRA-85 - Strain Relief (White)	NRA-132/48 - 48" Pendant Stem NRA-132/72 - 72" Pendant Stem NRA-132/96 - 96" Pendant Stem
NRA-82 - Stem Coupler	NRA-84 - Strain Relief (Black) NRA-84S - Strain Relief (Silver) NRA-85 - Strain Relief (White) For use with NT-317.	NRA-132/48 - 48" Pendant Stem NRA-132/72 - 72" Pendant Stem NRA-132/96 - 96" Pendant Stem Stem NRA-132/96 - 96" Pendant Stem Stem NRA-132/96 - 96" Pendant Assembly Kit, to extend the track. 5/16" hollow rod with Right hand screw threading.



Suspension and Accessories for Track System NGD-17 - MR16 Glass Shield NM-100/MR16 - 2" Glass Lens for MR16 NRS90-N20 - Suction Cup Lamp Changer For use with NTL-304, NT-305, NT-306. Factory installation required. Finishes: Blue (B), Clear (C), Frosted (F), Green (G), Linear (L), Pink (P), Red (R), Spread (S), Yellow (Y) Finishes: Amber (A), Blue (B), Frosted White (F), Green (G), Red (R) NT-364 - Clamp Adapter 10' Cord NT-364C - Clamp Adapter w/Curly Cord NT-374 - 4" Track Adapter Cover NT-376 - 6" Track Adapter Cover NT-332 - T-Bar Attachment Clip Attaches track to T-Bar ceiling. Add 15/16" Converts recessed housing to a monopoint for one track fixture, 75W max. Finishes: Black (B), White (W) Finishes: Black (B), Silver (S), White (W) Finishes: Black (B), White (W)

